

# Metrics of model performance for electron fluxes (<200 keV) at geostationary orbit

N. Ganushkina (1, 2), I. Sillanpää (1), J. V. Rodriguez (3)

(1)Finnish Meteorological Institute, Helsinki, Finland (2)University of Michigan, Ann Arbor MI, USA (3)NOAA, Boulder, CO, USA

The research leading to these results was partly funded by the European Union Seventh Framework Programme (FP7/2007-2013) under grant agreement No 606716 SPACESTORM

12th European Space Weather Week, November 23-27, 2015, Oostende, Belgium



















## Metrics of model performance for electron fluxes (<200 keV) at geostationary orbit

N. Ganushkina (1, 2), I. Sillanpää (1), J. V. Rodriguez (3)

- (1) Finnish Meteorological Institute, Helsinki, Finland
  - (2) University of Michigan, Ann Arbor MI, USA
    - (3) NOAA, Boulder, CO, USA

The research leading to these results was partly funded by the European Union Seventh Framework Programme (FP7/2007-2013) under grant agreement No 606716 SPACESTORM and by the European Union's Horizon 2020 research and innovation programme under grant agreement No 637302 PROGRESS

12th European Space Weather Week, November 23-27, 2015, Oostende, Belgium

## Near-real time IMPTAM model for low energy electrons (Ganushkina et al., 2013, 2014, 2015)

### What do we present?

IMPTAM (Inner Magnetosphere Particle Transport and Acceleration model): nowcast model for low energy (< 200 keV) electrons in the near-Earth geospace, operating online at

### http://fp7-spacecast.eu and imptam.fmi.fi

### Why this model is important?

Low energy electron fluxes are very important to specify when hazardous satellite **surface charging** phenomena are considered.

They constitute the low energy part of the seed population for the high energy MeV particles in the **radiation belts** 

#### What does the model provide?

The presented model provides the low energy electron flux at all locations and at all satellite orbits, when necessary, in the near-Earth space.

#### What are the drivers of the model?

The model is driven by the real time solar wind and Interplanetary Magnetic Field parameters with 1 hour time shift for propagation to the Earth's magnetopause, and by the real time geomagnetic activity index Dst.

## http://fp7-spacecast.eu







Acknowledgements Contact us High-Energy Electron Low-Energy Electron Proton Radiation
Forecasts Nowcasts Dose

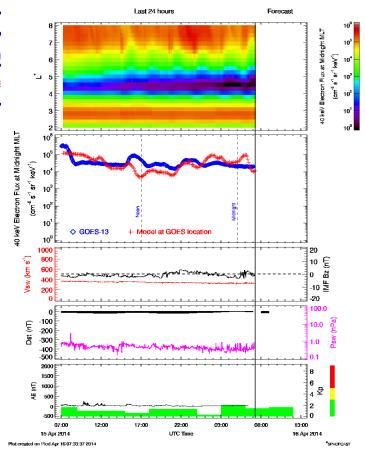
Ground Based Observations

#### Detailed model results

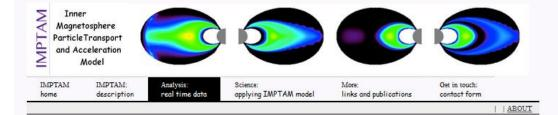
		Panel Plots	
	Differential Flux at Midnight MLT	Daily 40 keV Flux	Differential Flux as a Longi
IMPTAM Model	40 keV 75 keV 150 keV	GEO MEO SLOT	GE



Archive Solar Energetic Particles

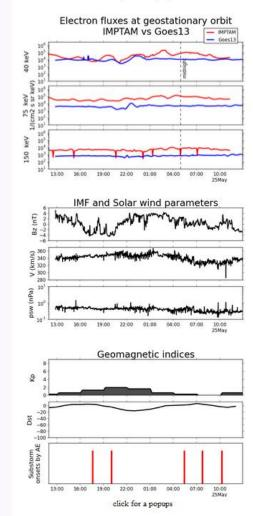


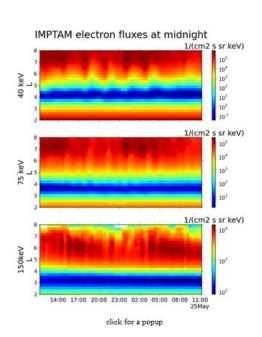
## imptam.fmi.fi



#### Real-time IMPTAM

IMPTAM is run continuously with input parameters obtained from solar wind, IMF data and geomagnetic indices.





### **Metrics for IMPTAM performance**

Ganushkina et al., Space Weather, 2015

### **NRMSD**

### Normalized root-mean-square deviation

with the standard deviations  $\sigma_{obs}$  of observations

$$RMSD = \sqrt{\frac{\sum_{t=1}^{n} (x_{1,t} - x_{2,t})^{2}}{n}}$$

$$NRMSD = \frac{RMSD}{\sigma_{obs}}$$

skilled prediction: NRMSD < 1 unskilled prediction: NRMSD > 1

<u>Heidke Skill Score</u> (HSS)

$$HSS = \frac{2s(1-s)(H-F)}{s+s(1-2s)H+(1-s)(1-2s)F}$$

$$H = \frac{\text{Hit}}{\text{Hit} + \text{Miss}} \quad s = \frac{\text{Hit} + \text{Miss}}{\text{Sum of all events}}$$

Perfect skill: HSS=1, the minimum: -1

- Significant flux dropouts not present
- 40 keV: rather small HSS but reasonable hit and false alarm rates
- Best Hit Rate for 75 keV e-
- 150 keV flux constantly smaller than the observed (1 order), hit rates reasonable, but the HSS is very small

### Inner Magnetosphere Particle Transport and Acceleration Model (IMPTAM) for low energy electrons

(Ganushkina et al., 2013, 2014, 2015)

- ♦ traces **electrons** with arbitrary pitch angles from the plasma sheet to the inner L-shell regions with energies up to **300 keV** in time-dependent magnetic and electric fields
- ♦ traces a distribution of particles in the **drift approximation** under the conservation of the 1st and 2<sup>nd</sup> adiabatic invariants. Liouville theorem is used to gain information of the entire distribution function
- ♦ for the obtained distribution function, we apply **radial diffusion** by solving the radial diffusion equation
- ♦ electron losses: convection outflow and pitch angle diffusion by the **electron lifetimes**
- ◆ advantage of IMPTAM: can utilize any magnetic or electric field model, including self-consistent magnetic field and substorm-associated electromagnetic fields.

### IMPTAM settings for long-term variations of low energy electron fluxes at geostationary orbit

**Magnetic field model:** T96 (Dst, Psw, IMF By and Bz)

**Electric field model:** Boyle (Vsw, IMF B, By, Bz)

**Boundary conditions:** Tsyganenko and Mukai (Vsw, IMF Bz,Nsw)

Losses: Kp, magnetic field **Strong diffusion (L=6-10):** 

Weak diffusion (L=2-6): 
$$\tau_{sd} = \left(\frac{\gamma m_0}{p}\right) \left\lceil \frac{2\Psi B_h}{1-\eta} \right\rceil$$

**Electromagnetic pulses at substorm onsets:** 

$$\tau_{wd} = 4.8 \cdot 10^4 B_w^{-2} L^{-1} E^2, \quad B_w^2 = 2 \cdot 10^{2.5 + 0.18 Kp}$$

(*Li et al.*, 1998; *Sarris et al.*, 2002)

Model driving parameters:

IMF By and Bz, IMF B, Vsw, Nsw, Psw, Kp, Dst

## Long-term variations of low energy electron fluxes: IMPTAM vs GOES 13

IMPTAM long-term output of omni-directional electron fluxes compared statistically to GEOS-13 MAGED fluxes for energies of 40, 75 and 150 keV.

GOES MAGED fluxes are the only available data on electrons with energies less than 200 keV which can be compared to IMPTAM output in near-real time.

Time period: September 2013 - March 2015.

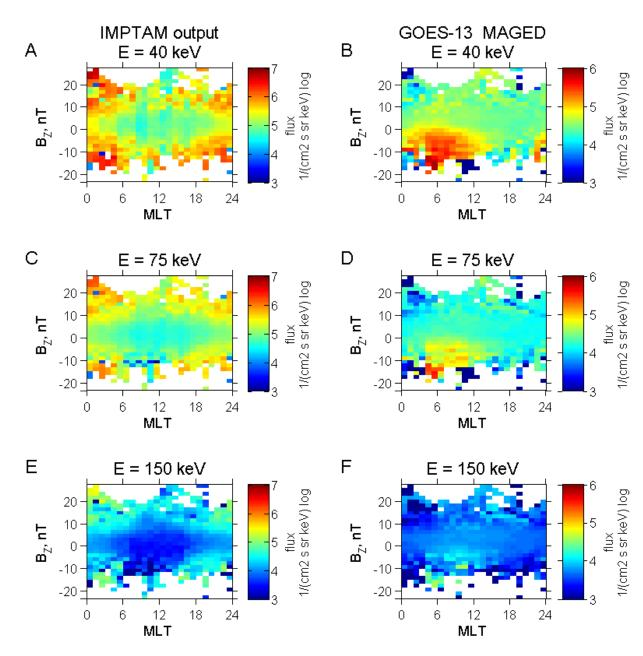
Statistics presented: MLT-dependent fluxes organized by IMPTAM's driving parameters, IMF By and Bz, IMF B, Vsw, Nsw, Psw, Kp, Dst

## IMPTAM vs GOES 13: IMF Bz

**Higher fluxes** occupy larger MLT areas than observed

**Peak** shifted to **midnigh** instead of being at dawn as observed

High fluxes for IMF Bz > 0 due to parameterization of models inside IMPTAM



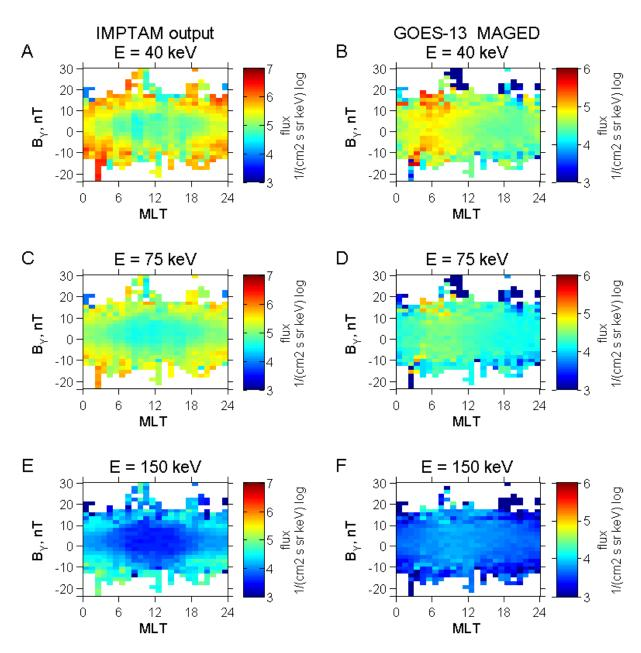
different scales

# IMPTAM vs GOES 13: IMF By

**Higher fluxes** occupy larger MLT areas than observed

**Peak** shifted to **midnight** instead of being at dawn as observed

BUT: Very similar pattern, in general



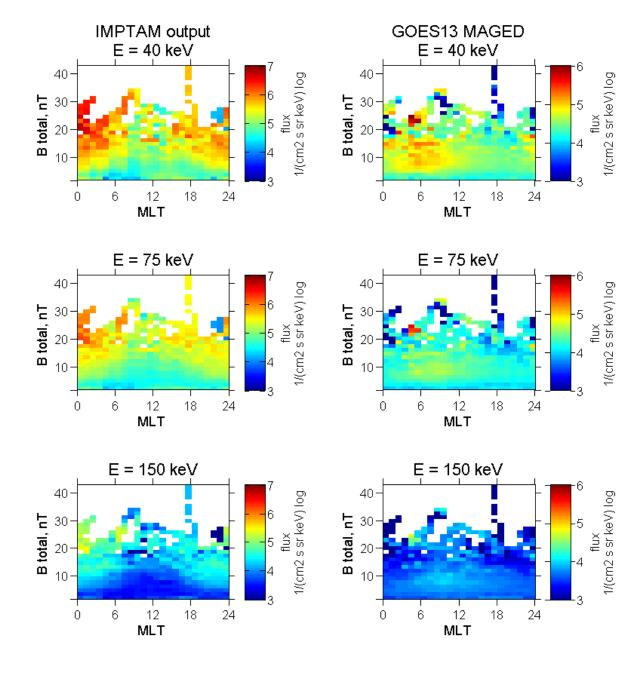
different scales

## IMPTAM vs GOES 13: IMF B

**Higher fluxes** occupy larger MLT areas than observed

**Peak** shifted to **midnight** instead of being at dawn as observed

BUT: Very similar pattern, in general



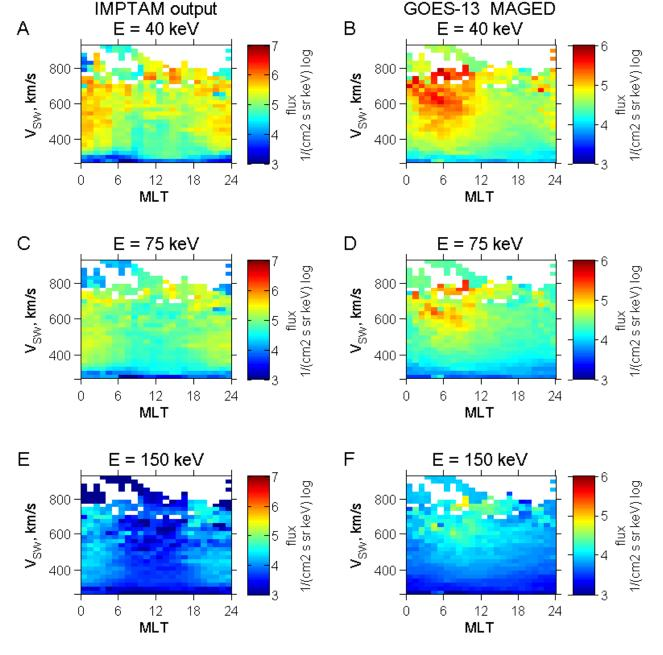
different scales

## IMPTAM vs GOES 13: Vsw

**Higher fluxes** occupy larger MLT areas than observed

**Peak** shifted to **midnight** instead of being at dawn as observed

BUT: Very similar pattern, in general



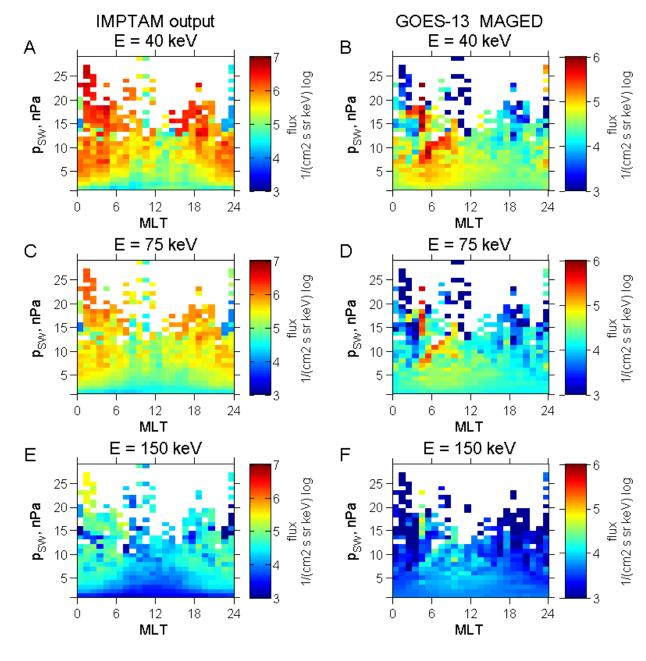
different scales

## IMPTAM vs GOES 13: Psw

**Higher fluxes** occupy larger MLT areas than observed

**Peak** shifted to **midnight** instead of being at dawn as observed

High fluxes for Large Psw due to parameterization of models inside IMPTAM



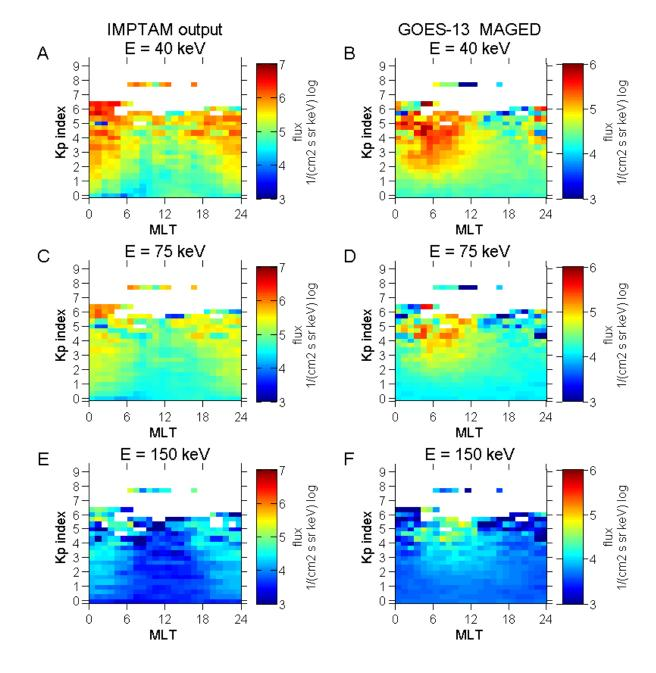
different scales

# IMPTAM vs GOES 13: Kp

**Higher fluxes** occupy larger MLT areas than observed

**Peak** shifted to **midnight** instead of being at dawn as observed

BUT: Very similar pattern, in general



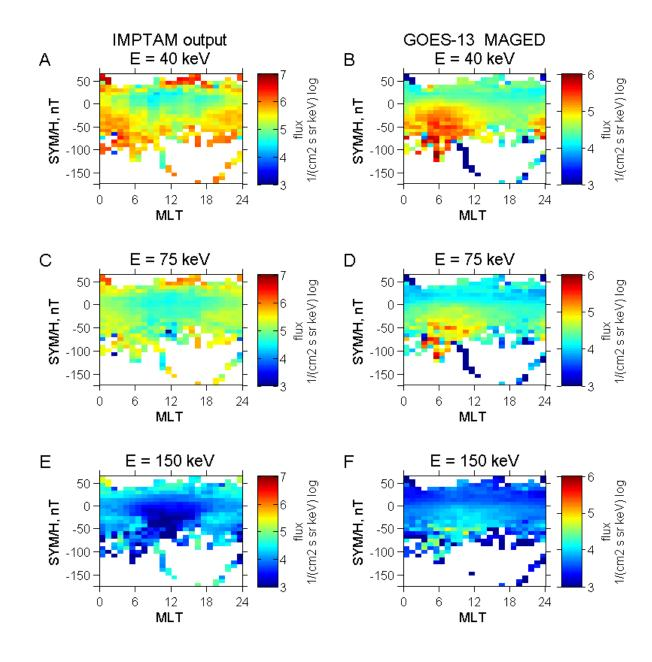
different scales

## IMPTAM vs GOES 13: SYM-H

**Higher fluxes** occupy larger MLT areas than observed

**Peak** shifted to **midnight** instead of being at dawn as observed

BUT: Very similar pattern, in general



#### different scales

### **Summary**

**IMPTAM nowcast model for low-energy (< 200 keV) electrons** in the inner magnetosphere operates online in near real time at <a href="http://fp7-spacecast.eu">http://fp7-spacecast.eu</a> and imptam.fmi.fi.

Real-time geostationary GOES 13 or GOES 15 (whenever available) MAGED data on electron fluxes for three energies of 40, 75, and 150 keV are used for comparison and validation of IMPTAM in statistical sense by dependencies on IMF and SW parameters and activity indices.

#### **Notes on model performance:**

On average, the model provides reasonable agreement with the data, the basic level of the observed fluxes is reproduced.

For all dependencies: Higher fluxes occupy larger MLT areas than observed;

Peak shifted to midnight instead of being at dawn as observed;

Presence of high fluxes in contrast to observations due to parameterization of models in IMPTAM

BUT: Very similar patterns, in general

Missing: realistic boundary conditions, loss processes, substorms